

Fund Update for the quarter ended 31 March 2024

This fund update was first made publicly available on 30 April 2024

What is the purpose of this update?

This document tells you how the Evidential Sustainable Global Bond Fund ('Fund') has performed and what fees were charged. The document will help you compare the Fund with other funds. Consilium NZ Limited prepared this update in accordance with the Financial Markets Conduct Act 2013. This information is not audited and may be updated.

Description of this fund

The Fund provides investors with exposure to a diversified portfolio of intermediate term global fixed interest and money market securities, whilst taking into account certain environmental and sustainability impact and social considerations. The Fund achieves this by purchasing units in a New Zealand dollar hedged class of the Dimensional Global Bond Sustainability Trust, an Australian unit trust registered as a managed investment scheme in Australia.

Total value of the Fund	\$303,156,823
The date the Fund started	7 June 2022

What are the risks of investing?

Risk indicator for the Evidential Sustainable Global Bond Fund:



The risk indicator is rated from 1 (low) to 7 (high). The rating reflects how much the value of the fund's assets goes up and down. A higher risk generally means higher potential returns over time, but more ups and downs along the way.

To help you clarify your own attitude to risk, you can seek financial advice or work out your risk profile at <u>www.sorted.org.nz/tools/investor-kickstarter</u>.

Note that even the lowest category does not mean a risk-free investment, and there are other risks that are not captured by this rating.

This risk indicator is not a guarantee of a fund's future performance. The risk indicator is based on the returns data¹ for the 5 years to 31 March 2024. While risk indicators are usually relatively stable, they do shift from time to time. The risk indicator will continue to be updated in future fund updates.

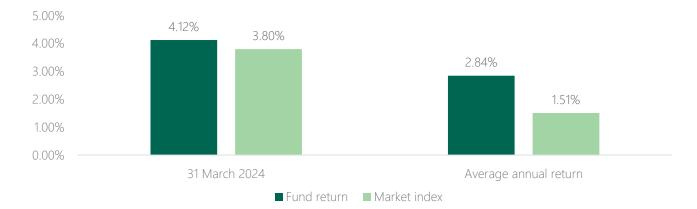
See the product disclosure statement (PDS) for more information about the risks associated with investing in this fund.



How has the fund performed?

	Past year
Annual return (after deductions for charges and tax)	4.12%
Annual return (after deductions for charges but before tax)	5.76%
Market index annual return (reflects no deduction for charges and tax)	3.80%

The market index annual return is based on the annual return of the Bloomberg Global Aggregate Bond Index hedged to the New Zealand dollar. Additional information about the market index is available in the 'Statement of Investment Policy and Objectives' document on the offer register at <u>www.disclose-register.companiesoffice.govt.nz</u>.



Annual return graph

This shows the return after fund charges and tax for each year ending 31 March since the fund started. The last bar shows the average annual return since the fund started, up to 31 March 2024. **Important**: This does not tell you how the fund will perform in the future. Returns in this update are after tax at the highest prescribed investor rate (PIR) of tax for an individual New Zealand resident. Your tax may be lower.



What fees are investors charged

Investors in the Evidential Sustainable Global Bond Fund are charged fund charges. In the year to 31 March 2024 these were:

	% per annum of net asset value (including GST)
Total fund charges	0.35%
Which are made up of:	
Total management and administration charges	0.35%
Including:	
Manager's basic fee	0.35%
Other management and administration charges	0.00%
Total performance-based fees	0.00%

Investors may also be charged individual action fees for specific actions or decisions (for example, for withdrawing from funds). See the PDS for the Evidential Sustainable Global Bond Fund on the offer register at <u>www.disclose-register.companiesoffice.govt.nz</u> for more information about those fees.

Example of how this applies to an investor

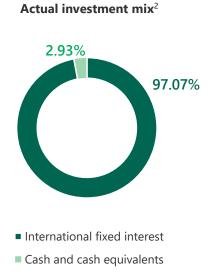
Small differences in fees and charges can have a big impact on your investment over the long term.

Sam had \$10,000 in the Fund on 1 April 2023 and did not make any further contributions. On 31 March 2024 Sam received a return, after fund charges were deducted, of \$576 (that is 5.76% of the initial \$10,000). This gives Sam a total return after tax of \$412 for the period.



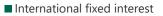
What does the Fund invest in?

This shows the types of assets that the Fund invests in.



100.00%

Target investment mix



Top 10 investments

Name	% of Fund net assets	Туре	Country	Credit rating
UNITED KINGDOM GILT 1.750000% 09/07/2037	2.64%	International fixed interest	United Kingdom	AA
PROVINCE OF ALBERTA 3.100000% 06/01/2024	2.25%	International fixed interest	Canada	AA
CANADA T-BILL 0% 05/09/2024	1.44%	International fixed interest	Canada	AAA
DEXIA 0.250000% 12/10/2026	1.40%	International fixed interest	Belgium	AA
PSP CAPITAL INC 3.290000% 04/04/2024	1.20%	International fixed interest	Canada	AAA
Cash (AUD) held in the underlying fund	1.12%	Cash and cash equivalents	Australia	
TREASURY CORP VICTORIA 2.000000% 11/20/2037	1.03%	International fixed interest	Australia	AA
ONTARIO (PROVINCE OF) 3.500000% 06/02/2024	1.02%	International fixed interest	Canada	AA
EUROPEAN UNION 0.200000% 06/04/2036	1.01%	International fixed interest	Belgium	AAA
NEW SOUTH WALES TREASURY CRP 3.500000% 11/20/2037	0.92%	International fixed interest	Australia	AAA

The top 10 investments make up 14.03% of the Fund's net asset value.



Key personnel

This shows the directors and employees who have the most influence on the investment decisions of the Fund.

Name	Current position	Time in current position	Previous or other current position	Time in previous or other current position
Damon O'Brien	Head of Investment Services at Consilium NZ Limited	9 years and 11 months	Head of Investments at NZ Wealth Adviser Services	2 years and 2 months
Mitchell Bristow	Investment Research Lead at Consilium NZ Limited	4 years and 4 months	Senior Investment Analyst at Consilium NZ Limited	5 years and 2 months
Bhanu Singh	Chief Executive Officer and Senior Investment Director at DFA Australia Limited	1 year and 3 months	Head of Portfolio Management APAC, Director and Vice President at DFA Australia Limited	7 years and 9 months
Archit Soni	Associate Portfolio Manager at DFA Australia Limited	2 years and 1 month	Trader at DFA Australia Limited	4 years and 9 months

Further information

You can also obtain this information, the PDS for the Evidential Sustainable Global Bond Fund, and some additional information from the offer register at <u>www.disclose-register.companiesoffice.govt.nz</u>.

Notes

- the cash and cash equivalents held by the Fund as well as the cash and cash equivalents held by the underlying fund, and
- the asset class of the underlying fund in which the Fund invests.

¹ Returns of the Dimensional Global Bond Sustainability Trust (NZD) (into which the Fund invests), as well as actual returns, have been used to calculate the risk indicator, as the Fund has not been in existence for 5 years.

² The target and actual investment mix of this fund are based on: